3/4" Tiny Flush mount Lighthead

Installation and Operation Instruction

- 4 unit provide a directional warning signal approved to ECE R65.
 5 mall size lighthead for installation in
- Small size lighthead for installation in tailgates, boot lids or side of vehicel.
- Multi-functional combo warning light with side marker, tail or front position.
- Aluminium base for efficient heat dissipation and maximum durability.

1.Technical Specifications

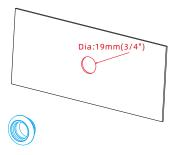
Power	0.6A@12VDC,0.3A@24VDC		
Voltage	DC 10-30V		
Color	Single		
LED	Warning:5W x 1pcs Position:0.2W x 2pcs		
Flash Pattern	Single 20/ Dual and Triple 12		
IP Rating	IP67		
Operating	-30°C to +60 °C		
Mount	Flush		
Certifications	ECE R65 Class1(4 unit),R10,R148		

2.Flash Patterns

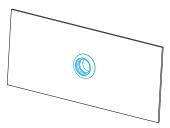
1	Single 2HZ	8	Single to Double 2HZ
2	Double 2HZ	9	Single to Quad 2HZ
3	Single SAE	10	Single to Double SAE
4	Double SAE	11	Single to Quad SAE
5	Quad 2HZ	12	Single to Warp
6	Quad SAE	13	Steady on 50%
7	Warp 1HZ	14	Steady on 10%

3.Mounting

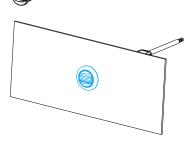
3.1 Drill a hole



3.2 Mounting rubber grommet



3.2 Mounting light



4.Wiring Instruction



 When the red wire and the green wire are connected together then warning light function will take precedence over the position light



A 1A fuse is required for connecting the positive terminal of the product to the battery.

5.Dimensions

